

# Windsor Capital Management, llc

888.494.4440 www.windsoradvisor.com

# May 2024

#### Macro Overview

Geopolitical tensions in the Middle East along with the ongoing invasion of Ukraine in Europe, is escalating defensive positioning in the markets as funds are being diverted to less volatile asset classes. Domestic and international equity indices retracted in April, as markets reacted to the tensive environment.

Irans' attack on Israel prompted a recalibration among financial markets worldwide as the demand for government bonds, gold, the dollar and cash all rose. Shipping and transportation routes may become broadly affected as conflict in the region spreads to other geographic areas.

Many analysts believe that inflation is being kept elevated not by consumer demand, but by price increases as companies struggle to maintain margins. Consumers meanwhile are finding it more difficult to identify less expensive substitutes. The Fed has nearly no influence on easing non consumer driven inflation since its main policy tools, such as the Fed Funds rate which affects short term interest rates, targets consumer expenditures. Three areas are seeing the most inflationary pressures, auto insurance, rents, and health care premiums.

Stronger than expected employment data has led the Federal Reserve to wait on cutting rates until data proves otherwise. Economists view resilient labor conditions as inflationary because it allows consumers to continue to spend throughout the economy. A slow down in hiring and employment gains is signaling a cooling labor market, which is what the Fed is ideally seeking in order to start cutting rates.

The Federal Reserve carefully tracks lending activity and releases its finding via the Loan Officer Opinion Survey each month. April's release revealed that banks and lenders continue to tighten on credit lending, making it more difficult for consumers to borrow on mortgages, credit cards, automobiles, and lines of credit. The tighter lending environment is also affecting small and mid size businesses that require credit for ongoing operations.

Of all of the developed country central banks worldwide, the Federal Reserve is the only one yet to embark on lowering rates. Japan, Germany, the U.K and the European Union, have all initiated rate reduction policies. Many analysts believe that the Fed is very close to start reducing rates, especially as other central banks have already done so.

The lack of supply of new homes across the country along with ongoing demand for existing homes has contributed to the average age of a residential home in the U.S. to be 40 years old. Home buyers are spending more on updating and modernizing older homes as newer homes have become increasingly difficult to find.

The fertility rate in the United States fell to 1.62 births per woman in 2023, a 2% decline from a year earlier, according to data from the U.S. Department of Health and Human Services. The current fertility rate is the lowest rate recorded since the U.S. government began tracking the data in the 1930s. The U.S. fertility average is below the global average of 2.3 births per woman as of 2023 data.

Sources: U.S. Dept. of Health, Federal Reserve, Treasury Dept., S&P, Bloomberg

# Market Update

(all values as of 04.30.2024)

#### Stock Indices:

Dow Jones	37,815
S&P 500	5,035
Nasdaq	15,657

#### Bond Sector Yields:

2 Yr Treasury	5.04%
10 Yr Treasury	4.69%
10 Yr Municipal	2.80%
High Yield	7.99%

#### YTD Market Returns:

Dow Jones	0.34%
S&P 500	5.57%
Nasdaq	4.31%
MSCI-EAFE	1.98%
MSCI-Europe	2.05%
MSCI-Pacific	1.82%
MSCI-Emg Mkt	2.17%
US Agg Bond	0.50%
US Corp Bond	0.56%
US Gov't Bond	0.48%

#### Commodity Prices:

Gold	2,297
Silver	26.58
Oil (WTI)	81.13
Currencies:	
Dollar / Euro	1 07

Dollar / Euro	1.07
Dollar / Pound	1.25
Yen / Dollar	156.66
Canadian /Dollar	0.79



# WINDSOR CAPITAL MANAGEMENT, LLC

## Geopolitical Tensions Challenge Stocks In April - Domestic Equity Overview

Domestic equity indices in April experienced the most volatility since September 2023, as the Dow Jones Industrial Average, the S&P 500, and the Nasdaq all saw pullbacks in April. Ten of the eleven sectors of the S&P 500 Index posted negative returns in April, with the utilities sector posting the only gain for the month. Emerging market indices posted some gains relative to developed economy indices, yet still struggled through the month.

Sources: S&P, Dow Jones, Nasdaq, Bloomberg

### Yields Remain Stubborn As Fed Waits – Fixed Income Overview

Bond yields and interest rates stalled in April, as the Fed announced that it wasn't yet ready to begin reducing rates. Geopolitical tensions in the Middle East also affected Treasury bond yields, as demand increased for Treasuries driving prices higher and yields lower. The Fed's resistance to reduce rates still affected yields in April, with the 10-year Treasury yield ending April at 4.69%, up from 4.20% at the end of March.

Shorter term maturity and longer term maturity bonds are starting to see more similar yields, meaning that the yield curve is flattening. Analysts view this as a signal that rates may start to settle from their recent increases, and with a possible shift in economic activity.

Sources: Treasury Dept., Federal Reserve

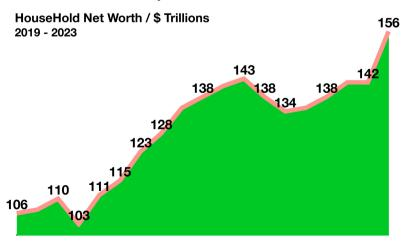
#### It's The Wealth Effect That Keeps Everyone Spending - Consumer Economics

Even as inflation and higher rates have been an ongoing hinderance, consumers remain resilient and continue to spend. The reasoning behind the confidence and tenacity of consumers is believed to be what is known as wealth effect, which is the change in spending that accompanies a change in perceived wealth.

An increase in the wealth effect has been a result of the increase in real estate and equity values, which has created a sense of wealth thus prompting consumers to spend more. Real estate and equities have pushed the level of household net worth up an astonishing \$11.6 trillion over the past year, encouraging consumers to spend more out of current income. Some analysts and economist relate this scenario to

what occurred in the late 1990s.

Economists view wealth effect as more of а psychological phenomenon where an increase in home and stock values are perceived as a justification to spend more as though it was an increase in income. In actuality, the increase in asset values may not be sustainable and may even result in a devaluation, erasing confidence and spending motivation for consumers.



Source: Federal Reserve Bank of St. Louis



# Windsor Capital Management, llc

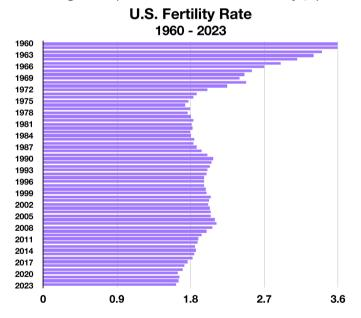
## Why Homeowners Insurance Costs Have Risen – Property Insurance Update

Homeowners nationwide are grappling with surging insurance costs and worse, coverage cancellations. Insurance companies are becoming much more defensive as claims for property damage have soared over the past few years. Damage resulting from hurricanes, tornadoes, flooding, fires, and other natural disasters have led to dramatic increases in policy premiums nationwide.

Hurricane and severe storm damage in Florida has led to expensive homeowners insurance premiums, while wild fire damage in California has prompted several insurance companies to cancel existing policy owners and deny coverage to new applicants. Premiums can vary dramatically among different geographic areas, and can also change quickly following numerous claims and increased risk factors. According to the Insurance Information Institute, the average homeowners insurance premium nationwide is over \$2000 annually as of the end of 2023. Insurance underwriters are paying closer attention to changing weather patterns and extreme conditions caused by natural phenomenons. (Source: Insurance Information Institute)

## U.S. Fertility Rates Drop To Lowest Level On Record - Demographics

Prosperity and growth of a country is contingent on the health and expansion of its population. A measure of growth which eventually leads to a population demanding food, clothing, medicine, and other necessary goods is the fertility rate. Most of the highest fertility rates in the world are found in emerging regions of Africa and the Middle East, where mothers are giving birth to as many as seven children. Fertility rates are lower among developed countries such as Germany, Japan, and the United States, where average ages are



above 35.

U.S. fertility rates fell to their lowest level since the U.S. government started tracking data in the 1930s. The most recent data as of 2023 shows that fertility rates fell to 1.62 births per woman in 2023, a 2% decline from a year earlier. The drop is believed to be attributed to demographics, lifestyle changes, and economic constraints.

Many large multi-national corporations employ economists and demographics specialists to better determine what products and services may be optimized in various regions and countries as dictated by population growth.

Agricultural companies, for example, tend to cater more food products and farming equipment to emerging countries made up of a younger population. This is so because statistically, younger people within a growing population eat more than older people.

A shift in demographics also creates a shift in the financial and labor markets, as older more mature populations provide less growth as well as a limited workforce. The younger emerging populations not only provide future growth, but are also a source of workers for growing economies. (Sources: CIA World Fact book, U.S. Dept. of Health)



# WINDSOR CAPITAL MANAGEMENT, LLC

## Why Small Businesses Are So Important To The Economy – Domestic Economy

The country is composed of millions of small businesses from home-based one person consultants to hair salons and manufacturing companies. As defined by the SBA's Office of Advocacy, a small business has less than 500 employees and operates independently, not under the control of another entity.

As of 2023, the SBA acknowledged that there were 33.3 million small businesses in the U.S., 22 million of which were individually operated with no employees other than the owner. At 49.2%, nearly half of the nation's workforce is employed by a small business, representing roughly 120 million employees.

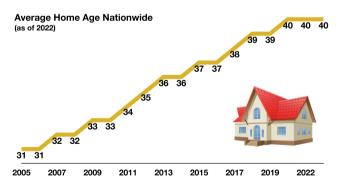
Small business employment suffered a massive set back during the pandemic, losing 8.6 million jobs in the second quarter of 2020 according to the U.S. Labor Department. Remarkably, small businesses recouped 4.9 million jobs between March 2021 and March 2022, accounting for roughly 70% of all new jobs nationwide.

Department of Labor data revealed that women made up over 43% of small business owners in 2023, representing a significant portion of business owners across the country in various industries. Home health and personal care are projected to see the largest employment gains for small businesses over the next few years. An aging U.S. population along with a growing demand for health care workers continues to create a dire need for qualified employees. (Sources: Labor Department, BLS, SBA)

### Average Home Age Nationwide Is 40 Years – Housing Market Overview

The limited supply of new homes in addition to a drop in new home construction nationwide has contributed to the average home to be 40 years old. The U.S. Bureau of Economic Analysis tracks and reports new home construction as well as the average age of existing homes. Supply of new homes has been a growing concern as young families continue to demand housing but are being hindered from the lack of supply nationwide. As a result, many home buyers are instead buying older homes and renovating them to meet more modern standards. The most recent data available from the BEA shows that the average age of a U.S. residential home is 40 years old as of the end of 2022.

The challenge with an older home, the Bureau of Economic Analysis (BEA) found, are maintenance and repair expenses, which include plumbing, electrical, roofing, and structural integrity. The data also provided the fact that more than a third of homes throughout the U.S. were built more than 55 years ago, adding even more costly repairs in order to update homes. The average age of improvements to residential structures is also



rising, up from 17 years in 2008 to 19 years in 2022. Some cities and states require upgrades and improvements to be up to code, thus increasing costs. An increase in the cost of materials and labor over the past few years has also added to the strain of improvements and new home construction, thus adding to already elevated housing prices. (Source: Bureau of Economic Analysis)

Windsor Capital Management, LLC is registered as an investment adviser with the SEC. Windsor Capital Management, LLC only transacts business in states where it is properly registered, or is excluded or exempted from registration requirements. This report is a publication of OneBlueWindow. Information presented is believed to be factual and up-todate, but we do not guarantee its accuracy and it should not be regarded as a complete analysis of the subjects discussed. All expressions of opinion reflect the judgment of the author as of the date of publication and are subject to change. Information contained herein is limited to the dissemination of general information. A professional adviser should be consulted before implementing any of the strategies. Information is not an offer to buy or sell, or a solicitation of any offer to buy or sell the securities mentioned herein. Past performance may not be indicative of future results. All investment strategies have the potential for profit or loss. Historical performance results for investment indexes and/or categories generally do not reflect the deduction of transaction and/or custodial charges or the deduction of an investment-mgmt. fee, decreasing historical performance results.